

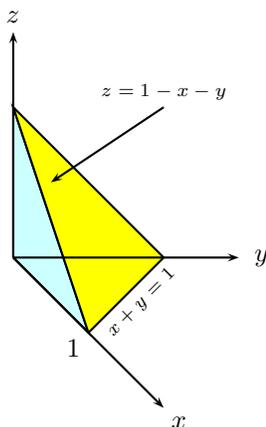
Math 209
Solutions to assignment 7

Due: 12 Noon on Thursday, November 3, 2005

1. By direct integration, we obtain

$$\begin{aligned}\int_0^a \int_0^x \int_0^{xy} x^3 y^2 z \, dz dy dx &= \int_0^a \int_0^x \frac{1}{2} x^3 y^2 z^2 \Big|_0^{xy} dy dx \\ &= \frac{1}{2} \int_0^a \int_0^x x^5 y^4 dy dx = \frac{1}{10} \int_0^a x^5 y^5 \Big|_0^x dx = \frac{1}{10} \int_0^a x^{10} dx \\ &= \frac{1}{110} x^{11} \Big|_0^a = \frac{a^{11}}{110}.\end{aligned}$$

2. The tetrahedron Ω is illustrated below:

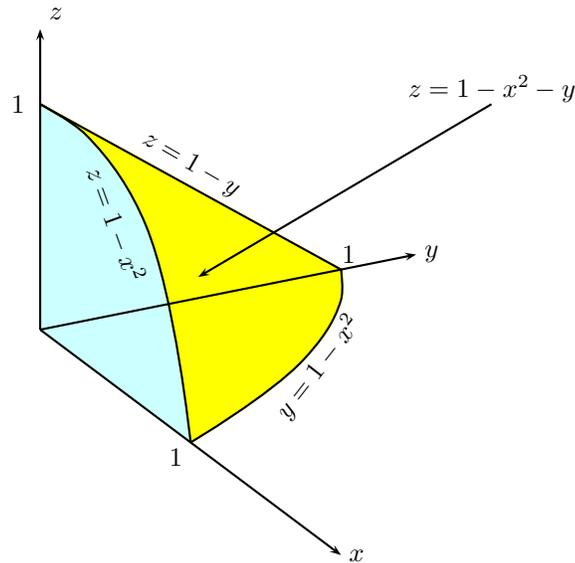


Consequently, we obtain

$$\begin{aligned}\iiint_{\Omega} \frac{1}{(x+y+z+1)^3} dV &= \int_0^1 \int_0^{1-x} \int_0^{1-x-y} \frac{1}{(x+y+z+1)^3} dz dy \\ &= -\frac{1}{2} \int_0^1 \int_0^{1-x} \frac{1}{(x+y+z+1)^2} \Big|_0^{1-x-y} dy dx \\ &= \frac{1}{2} \int_0^1 \int_0^{1-x} \left(\frac{1}{(x+y+1)^2} - \frac{1}{4} \right) dy dx \\ &= \frac{1}{2} \int_0^1 \left(\frac{-1}{x+y+1} - \frac{1}{4} y \right) \Big|_0^{1-x} dx \\ &= \frac{1}{2} \int_0^1 \left[\frac{1}{x+1} - \frac{3}{4} + \frac{1}{4} \right] dx = \frac{1}{2} \left[\ln(x+1) - \frac{3}{4}x + \frac{1}{8}x^2 \right]_0^1 \\ &= \frac{1}{2} \left[\ln 2 - \frac{5}{8} \right]\end{aligned}$$

3. (a) One can easily recognize that D is the region contained in the first octant, which is bounded

by the surface $z = 1 - x^2 - y$ and the plane $z = 0$, see the picture below:



(b): We have the following equivalent to (1) iterated integrals

$$\begin{aligned} & \int_0^1 \int_0^{1-z} \int_0^{\sqrt{1-y-z}} f(x, y, z) \, dx \, dy \, dz, \\ & \int_0^1 \int_0^{1-y} \int_0^{\sqrt{1-y-z}} f(x, y, z) \, dx \, dz \, dy, \\ & \int_0^1 \int_0^{\sqrt{1-z}} \int_0^{1-x^2-z} f(x, y, z) \, dy \, dx \, dz, \\ & \int_0^1 \int_0^{1-y} \int_0^{\sqrt{1-x^2-z}} f(x, y, z) \, dy \, dz \, dx, \\ & \int_0^1 \int_0^{\sqrt{1-y}} \int_0^{1-x^2-y} f(x, y, z) \, dz \, dx \, dy, \end{aligned}$$

4. The moment M_{xy} of E about the coordinate plane Oxy is

$$M_{xy} = \iiint_V z \, dV,$$

and we have

$$\begin{aligned} M_{xy} &= \iiint_V z \, dV = \int_{-b}^b \int_0^{\frac{a}{b}\sqrt{b^2-y^2}} \int_{-\frac{a}{bc}\sqrt{b^2c^2-c^2y^2-b^2z^2}}^{\frac{a}{bc}\sqrt{b^2c^2-c^2y^2-b^2z^2}} z \, dx \, dz \, dy \\ &= \frac{2a}{bc} \int_{-b}^b \int_0^{\frac{a}{b}\sqrt{b^2-y^2}} z \sqrt{b^2c^2 - c^2y^2 - b^2z^2} \, dz \, dy \end{aligned}$$

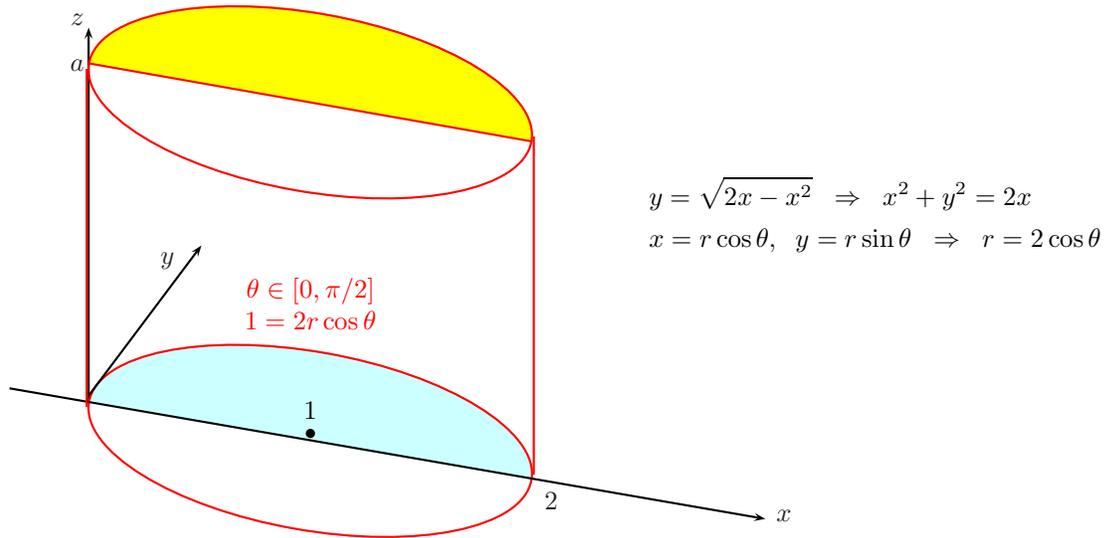
We apply the substitution $u = b^2c^2 - c^2y^2 - b^2z^2$, i.e. $-2b^2zdz = du$, we obtain

$$\begin{aligned}
 M_{xy} &= \frac{2a}{bc} \int_{-b}^b \int_{b^2c^2 - c^2y^2}^0 \frac{-1}{b^2} \sqrt{u} du dy = \frac{a}{b^3c} \int_{-b}^b \int_0^{b^2c^2 - c^2y^2} \sqrt{u} du dy \\
 &= \frac{2a}{3b^3c} \int_{-b}^b (b^2c^2 - c^2y^2)^{\frac{3}{2}} dy = \frac{4ac^2}{3b^3} \int_0^b (b^2 - y^2) \sqrt{b^2 - y^2} dy \\
 &= \frac{4ac^2}{3b^3} \left[b^2 \int_0^b \sqrt{b^2 - y^2} dy - \int_0^b y^2 \sqrt{b^2 - y^2} dy \right] \\
 &= \frac{4ac^2}{3b^3} \left[b^2 \frac{\pi b^2}{4} - \int_0^b y^2 \sqrt{b^2 - y^2} dy \right].
 \end{aligned}$$

By applying the substitution $y = b \sin \theta$ we finally obtain

$$\begin{aligned}
 M_{xy} &= \frac{4ac^2}{3b^3} \left[\frac{\pi b^4}{4} - \int_0^{\frac{\pi}{2}} b^4 \sin^2 \theta \cos^2 \theta d\theta \right] \\
 &= \frac{4ac^2}{3b^3} \left[\frac{\pi b^4}{4} - \frac{b^4}{8} \int_0^{\frac{\pi}{2}} (1 - \cos 4\theta) d\theta \right] \\
 &= \frac{4ac^2}{3b^3} \left[\frac{\pi b^4}{4} - \frac{b^4 \pi}{8 \cdot 2} \right] = \frac{\pi abc^2}{4}.
 \end{aligned}$$

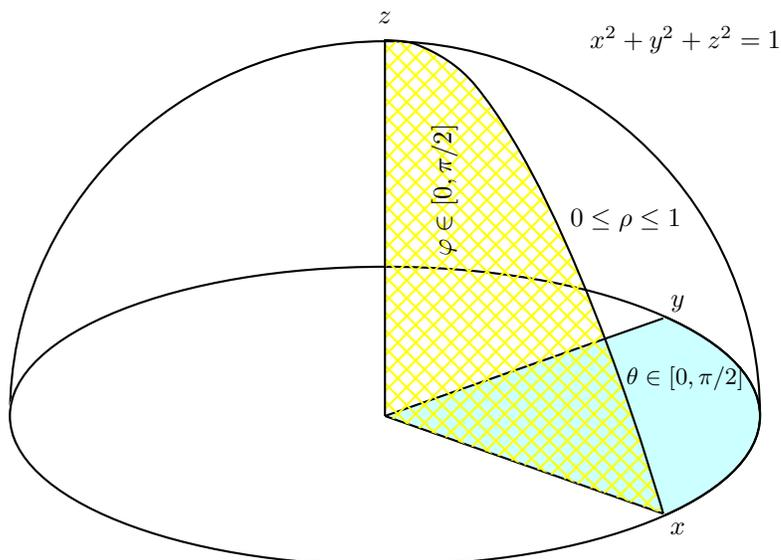
5. In order to compute the integral (2), first, we identify the region of integration (see the picture below):



One can easily observe that it is appropriate to use cylindrical coordinates, i.e. we obtain

$$\begin{aligned}
 \int_0^2 \int_0^{\sqrt{2x-x^2}} \int_0^a z \sqrt{x^2 + y^2} dz dy dx &= \int_0^a \int_0^{\frac{\pi}{2}} \int_0^{2 \cos \theta} zr^2 dr d\theta dz \\
 &= \frac{a^2}{2} \int_0^{\frac{\pi}{2}} \frac{r^3}{3} \Big|_0^{2 \cos \theta} d\theta = \frac{4a^2}{3} \int_0^{\frac{\pi}{2}} \cos^3 \theta d\theta \\
 &= \frac{4a^2}{3} \int_0^{\frac{\pi}{2}} \cos(1 - \sin^2 \theta) d\theta = \frac{8a^2}{9}.
 \end{aligned}$$

6. The region of integration is identified on the picture below:



In order to compute (3) we apply the change to spherical coordinates:

$$\begin{aligned} \int_0^1 \int_0^{\sqrt{1-x^2}} \int_0^{\sqrt{1-x^2-y^2}} \sqrt{x^2 + y^2 + z^2} dz dy dx &= \int_0^1 \int_0^{\frac{\pi}{2}} \int_0^{\frac{\pi}{2}} \sqrt{\rho^2} \rho^2 \sin \varphi d\varphi d\theta d\rho \\ &= \frac{\pi}{8} \int_0^{\frac{\pi}{2}} \sin \varphi d\varphi = \frac{\pi}{8}. \end{aligned}$$

7. In order to identify the surface (4) we apply the spherical coordinates:

$$x = \rho \sin \varphi \cos \theta, \quad y = \rho \sin \varphi \sin \theta, \quad z = \rho \cos \varphi.$$

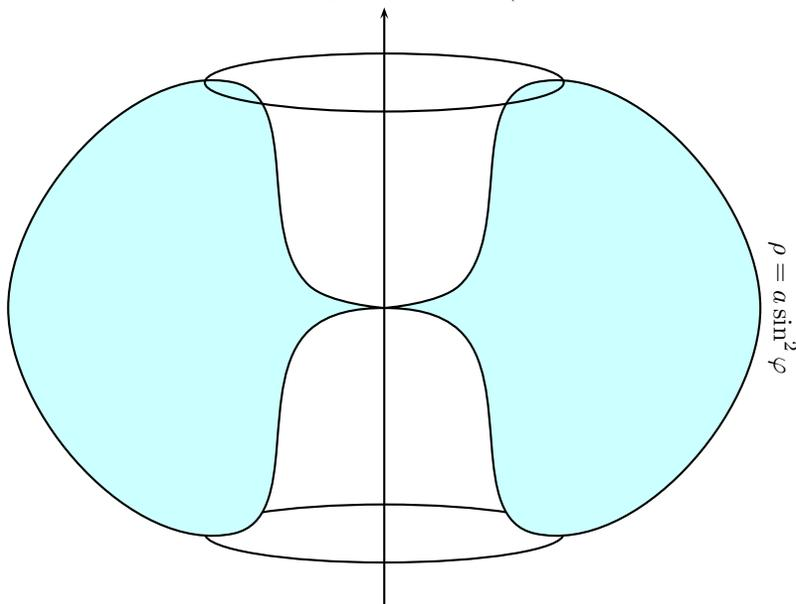
Since

$$\rho^2 = x^2 + y^2 + z^2, \quad \rho^2 \sin^2 \varphi = x^2 + y^2$$

the equation (4) can be written as

$$\rho^6 = a^2 \rho^4 \sin^4 \varphi \Leftrightarrow \rho = a \sin^2 \varphi. \quad (5)$$

One can recognize from this formula the shape of the solid (which is illustrated below):



Therefore, the region E bounded by the surface (4) is characterized by the equations

$$\theta \in [0, 2\pi], \quad \varphi \in [0, \pi], \quad \rho \leq a \sin^2 \varphi,$$

thus we have

$$\begin{aligned} V(E) &= \iiint_E dV := \int_0^{2\pi} \int_0^\pi \int_0^{a \sin^2 \varphi} \rho^2 \sin \varphi \, d\rho \, d\varphi \, d\theta \\ &= 2\pi \int_0^\pi \left[\frac{\rho^3}{3} \right]_0^{a \sin^2 \varphi} d\varphi = \frac{2a^3\pi}{3} \int_0^\pi \sin^7 \varphi \, d\varphi \\ &= \frac{2a^3\pi}{3} \int_0^\pi (1 - \cos^2 \varphi)^3 \sin \varphi \, d\varphi = \frac{2a^3\pi}{3} \int_{-1}^1 (1 - t^2)^3 \, dt \\ &= \frac{4a^3\pi}{3} \int_0^1 (1 - 3t^2 + 3t^4 - t^6) dt = \frac{4a^3\pi}{3} \left(1 - 1 + \frac{3}{5} - \frac{1}{7} \right) \\ &= \frac{4a^3\pi}{3} \cdot \frac{16}{35} = \frac{64}{105} \pi a^3. \end{aligned}$$

8. By switching to cylindrical coordinates we find out that

$$E := \{(r, \theta, z) : 0 \leq \theta < \frac{\pi}{2}, 0 \leq r \leq 1, 0 \leq z \leq 1 - r^2\},$$

so, we obtain

$$\begin{aligned} \iiint_E (x^3 + xy^2) dV &= \iiint_E x(x^2 + y^2) dV \\ &= \int_0^{\frac{\pi}{2}} \int_0^1 \int_0^{1-r^2} r \cos \theta (r^2 \cos^2 \theta + r^2 \sin^2 \theta) r \, dz \, dr \, d\theta \\ &= \int_0^{\frac{\pi}{2}} \int_0^1 \int_0^{1-r^2} r^4 \cos \theta \, dz \, dr \, d\theta \\ &= \int_0^{\frac{\pi}{2}} \int_0^1 r^4 \cos \theta (z) \Big|_{z=0}^{z=1-r^2} \, dr \, d\theta \\ &= \int_0^{\frac{\pi}{2}} \int_0^1 r^4 (1 - r^2) \cos \theta \, dr \, d\theta = \int_0^{\frac{\pi}{2}} \cos \theta \left[\frac{1}{5} r^5 - \frac{1}{7} r^7 \right]_{r=0}^{r=1} d\theta \\ &= \frac{2}{35} \int_0^{\frac{\pi}{2}} \cos \theta \, d\theta = \frac{2}{35} [\sin \theta]_0^{\pi/2} = \frac{2}{35}. \end{aligned}$$

9. We assume that the center of the sphere is located at the origin $(0, 0, 0)$ and that the diameter of the intersection is along the z -axis, with one of the planes being the xz -plane, while the other being the plane whose angle with the xz -plane is $\theta = \frac{\pi}{6}$. Then in spherical coordinates this wedge E is described by the equations:

$$E := \left\{ (\rho, \theta, \varphi) : 0 \leq \rho \leq a, 0 \leq \theta \leq \frac{\pi}{6}, 0 \leq \varphi \leq \pi \right\}.$$

Consequently, in spherical coordinates the volume of E is given by

$$\begin{aligned} V(E) &= \int_0^{\frac{\pi}{6}} \int_0^\pi \int_0^a \rho^2 \sin \varphi \, d\rho \, d\varphi \, d\theta \\ &= \int_0^{\frac{\pi}{6}} d\theta \int_0^\pi \sin \theta \, d\theta \int_0^a \rho^2 \, d\rho = \frac{1}{9} \pi a^3. \end{aligned}$$

10. By switching to the polar coordinates, we obtain

$$\begin{aligned}\int_0^3 \int_{-\sqrt{9-x^2}}^{\sqrt{9-x^2}} (x^3 + xy^2) dy dx &= \int_0^3 \int_{-\sqrt{9-x^2}}^{\sqrt{9-x^2}} x(x^2 + y^2) dy dx \\ &= \int_{-\frac{\pi}{2}}^{\frac{\pi}{2}} \int_0^3 (r \cos \theta)(r^2) r dr d\theta \\ &= \int_{-\frac{\pi}{2}}^{\frac{\pi}{2}} \cos \theta d\theta \int_0^3 r^4 dr \\ &= [\sin \theta]_{-\frac{\pi}{2}}^{\frac{\pi}{2}} \left[\frac{1}{5} r^5 \right]_0^3 = \frac{486}{5}.\end{aligned}$$